Teaching and Learning

The teachings of Jesus and our faith remain at the forefront of everything that we do. On our 'Assemblies' page you can see how we are continuing with daily prayer and collective worship whilst working remotely.

We are also working hard to ensure that the RE teaching and learning continues to be as exciting, engaging and inspiring as ever.

In KS2, all children receive two hours of RE per week which consist of lessons with a pre-set written task or activity and live taught lessons from the People of God curriculum. All learning objectives follow the units appropriate to the liturgical season and Long Term Plan. The live lessons reflect a typical RE lesson normally delivered in school, as far as possible. They consist of a teacher led lesson of approximately 30 minutes with an activity to show the children's learning. They can include a range of activities, such as bible stories, prayer writing, reflection, etc to support the children's learning.

Children also receive a daily form of collective worship (virtually) which may consist of a head teacher led service, prayer service, liturgy based on TenTen resources, or a time of quiet reflection; this will be for a period of twenty minutes. Children are expected to join in with prayers and responses.

In KS1, all children receive two set lessons per week which follow the People of God curriculum. All learning objectives follow the units appropriate to the liturgical season and Long Term Plan. The lessons consist of bible stories, using video links, worksheets with activities such as sequencing, artwork, prayers, etc. Teachers email or send home explanations and examples of new learning. Children also receive a timetable detailing a daily form of worship which may consist of a prayer service, or a liturgy based on TenTen resources, or it may be a time of quiet reflection; this will be for a period of fifteen to twenty minutes. All children will be expected to join in with all liturgy services.

Units of Work Being Studied

Nursery	Christmas then Baptism
Reception	Christmas then Baptism
У1	Christmas then Jesus Teacher and Healer
У2	Christmas then Parables and Miracles
У3	Christmas then We Listen to God's Word
У4	Jesus - Light of the World
У5	Christmas then Parables and Sayings of Jesus
У6	

Websites

https://cafod.org.uk/Education/Primary-teaching-resources/Home-learning-primary

http://www.kenelmyouthtrust.org.uk/

https://missiontogether.org.uk/school-closures-home-activities/

https://www.catholicicing.com/coronavirus-home-resources-for-catholics/

https://teachingcatholickids.com/

https://thatresourcesite.com/thatresourcesite/

https://www.loyolapress.com/catholic-resources/family/catholic-kids/

http://www.4catholiceducators.com/ezine1b.htm

Other Resources

Children will be sent all kinds of resources to support them with their learning. Here are a couple of examples of the type of thing that will be used.





Long ago, about 2000 years, when King Herod ruled Judea (now part of Israel). God sent the angel Gabriel to a young woman who lived in the northern town of Nazaredt. The girt's name was Mary and she was engaged to marry Joseph.

The angel Gabriel said to Mary: Peace be with you! God has blessed you and is pleased with you. 'Mary was very surprised by this and wondered what the angel meant. The angel said to her 'Don't be afraid. God has been very kind to you. You will become pregnant by the Holy Spirit and give birth to a both top you will call him desu. He will be God's own Son and his kingdom will never end.' Mary was very afraid but she trusted God. 'Let it happen as God chooses.' She regited to the angel. Gabriel also told Mary that her cousin, Eksabeth who everyone thought was too old to have children, would have a baby boy whom God had chosen to prepare the way for Jesus.



How will I know that my child is doing well?

Work completed needs to be emailed to class teachers. Teachers will then be able to give individual feedback in order to praise children and to explain how they can further progress. Also, by sending work in, this allows teachers to plan effectively for the next lesson ensuring that they tackle any misconceptions and help all children to progress with their learning.

Examples of work produced

Here are some examples of RE work produced through remote learning

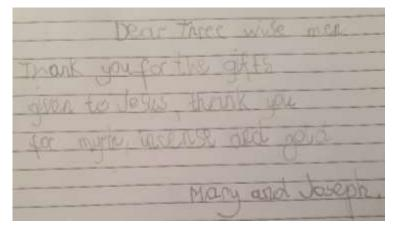
Reception's at home creations of the Nativity scene






Y1 work from the Christmas unit






Y2 work on the Christmas Story and the Annunciation






Values and Virtues from Y3





Christmas Story from Y4





Christmas unit by Y5

can write an interview with King Herod

What's your name? King Herod

Where are you the king af? Judea

What did you do when you heard Jesus, the new king, was born? I sent the other wise men to find the location of where Jesus was so I could worship him.

And is this all you wanted to do?
No I had an evil plan to kill the new king.

Why did you want to kill baby Jesus?

Because I was worried how he would take my place as king.

How did you feel when you realized you had been tricked by the other wise men?

Very furious and realized I wanted to give orders to kill all the boys two or younger.

Did your plan work?

No, I never found him. He might have left Judea to live somewhere else like Galilee perhaps.

Friday 15th January

I can explain the main features of the Christmas story

Interview

Alexia: What or who made you so evil and powerhungry?

Herod: I became evil because I had the fear that Jesus would take my throne.

Alexia: Why did you send people to kill all of the boys under the age of 2 in Bethlehem?

Herod: I sent people to kill them because the wise men lied to me.

Alexia: How did you feel when you were tricked by

Herod: I felt furious and disappointed.

Alexia: How did you feel when your plan to kill Jesus did not work?

Herod: I felt powerless.

Work produced at home by Y6

